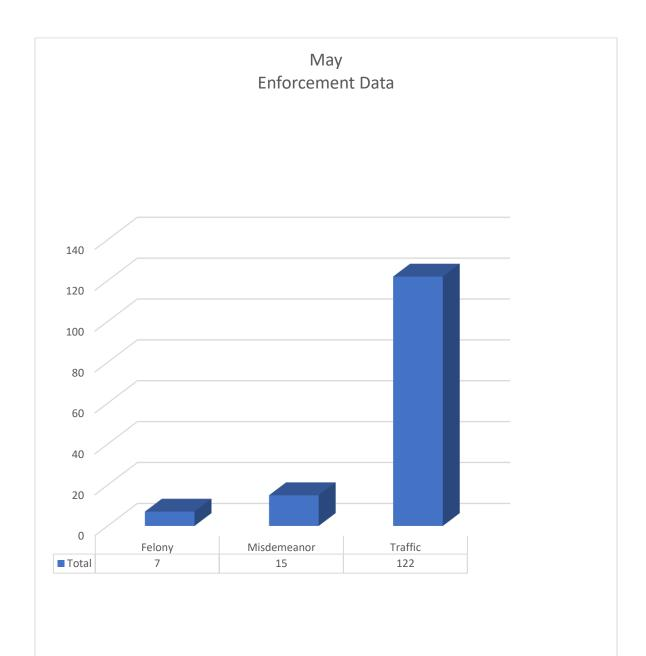


# NEW CASTLE CITY POLICE DEPARTMENT MONTHLY REPORT

June 13th, 2023

City Council Report For May of 2023

| Total           | Total Dispatched | Crime Reports         | Field Service Reports |
|-----------------|------------------|-----------------------|-----------------------|
| Complaints      | Calls Written    |                       |                       |
| 536             | 279              | 120                   | 166                   |
| Overdose/NARCAN | DUI              | Shooting Outside City | Shooting Inside City  |
| 2/1 (1 Death)   | 7                | 0                     | 0                     |



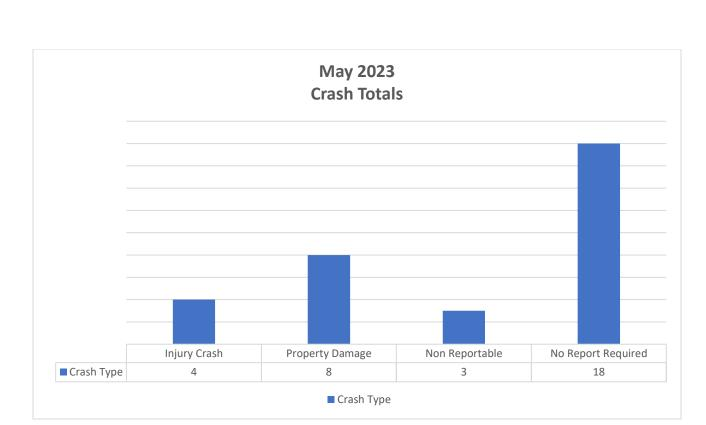
## May 2023 YTD Crime Statistics

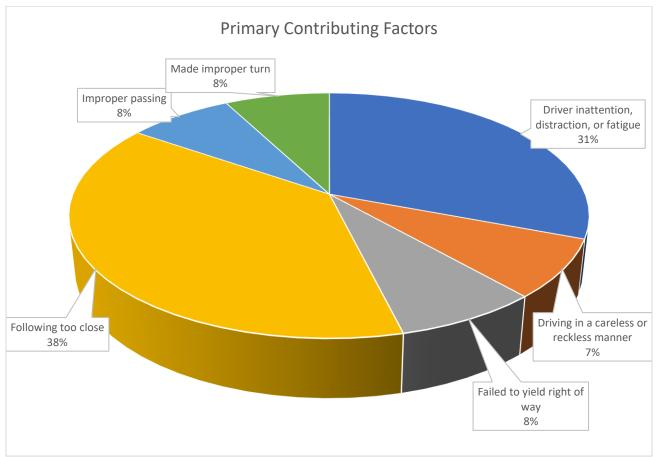
| Crime   | 2023  | 2022                         |
|---|---|------------------------------|
| Rape  | <u>0</u>  | <u>0</u>                     |
| Robbery   | 2   | 1                            |
| Assault/Aggravated  | <u>3</u>  | <u>11</u>                    |
| Burglary  | 2   | <u>6</u>                     |
| Theft   | <u>66</u>   | <u>75</u>                    |
| Theft/Auto  | <u>6</u>  | 2                            |
| All Other   | Z   | 4                            |
|   | 86  | 99                           |
|   | ·   |                              |
| Crime   | 2023  | 2022                         |
|   |   |                              |
| Other Assaults  | <u>38</u>   | <u>43</u>                    |
| Other Assaults<br>Rec. Stolen Property  | <u>38</u><br><u>0</u>                                       | <u>43</u><br>1               |
|   |   |                              |
| Rec. Stolen Property  | <u>0</u>  | 1                            |
| Rec. Stolen Property<br>Criminal Mischief   | <u>0</u><br><u>23</u>                                       | 1<br>                        |
| Rec. Stolen Property<br>Criminal Mischief<br>Weapons  | <u>0</u><br>23<br>2   | 1<br>19<br>5                 |
| Rec. Stolen Property<br>Criminal Mischief<br>Weapons<br>Other Sex Offenses                                      | 0<br>23<br>2<br>0   | 1<br>19<br>5<br>0            |
| Rec. Stolen Property<br>Criminal Mischief<br>Weapons<br>Other Sex Offenses<br>Drugs                             | 0<br>23<br>2<br>0<br>2<br>2<br>2<br>2<br>2<br>2<br>2<br>2   | 1<br>19<br>5<br>0<br>27      |
| Rec. Stolen Property<br>Criminal Mischief<br>Weapons<br>Other Sex Offenses<br>Drugs<br>Noise/Disorderly Premise | <u>۵</u><br>23<br>2<br>0<br>2<br>2<br>2<br>2<br>2<br>2<br>2 | 1<br>19<br>5<br>0<br>27<br>9 |

| Crime              | 2023       | 2022       |
|--------------------|------------|------------|
| Alarm              | <u>123</u> | <u>201</u> |
| Animal Control     | <u>6</u>   | <u>9</u>   |
| Recovered Property | 11         | Z          |
| Service            | <u>343</u> | <u>350</u> |
| Suspicious Per/Veh | <u>96</u>  | <u>125</u> |
|                    | 579        | 692        |
|                    | 1307       | 1574       |

642

783





## May 2023 Quality of Life Calls

| Location/Type of Incident         | Total |
|-----------------------------------|-------|
| Airport Plaza Shopping Center     | 15    |
| Criminal Mischief - Just Occurred | 1     |
| Disorderly person                 | 3     |
| Fight - In Progress               | 1     |
| Harassment - In Progress          | 1     |
| Suspicious person                 | 1     |
| Terror. Threatening-Just Occurred | 1     |
| Theft - In Progress               | 4     |
| Theft - Just Occurred             | 3     |
| Baldton                           | 1     |
| Criminal Mischief - In Progress   | 1     |
| Buttonwood                        | 2     |
| Disorderly person                 | 1     |
| Suspicious person                 | 1     |
| Castle Ridge                      | 1     |
| Person with Gun                   | 1     |
| Dobbinsville                      | 1     |
| Traffic Violation                 | 1     |
| Helm at Deemers Landings          | 1     |
| Terror. Threatening-Just Occurred | 1     |
| New Castle/Shawtown               | 29    |
| Animal                            | 1     |
| Burglary - Just Occurred          | 1     |
| Disorderly person                 | 5     |
| Drug Violation                    | 1     |
| Drunk/Intoxication                | 1     |
| Loud Music/Party                  | 3     |
| Noise Complaint                   | 1     |
| Robbery w/Weapons - Just Occurred | 1     |
| Shots fired                       | 1     |
| Suspicious package                | 1     |
| Suspicious person                 | 2     |
| Suspicious vehicle                | 4     |
| Theft - In Progress               | 1     |
| Theft - Just Occurred             | 1     |
| Traffic Violation                 | 2     |

#### May 2023 Response Time

Each highlighted incident on the graph involves outliers in response time. In several of the incident types there were multiple outliers that affected the overall response time. Several common causes to these deviations are;

- 1. Responding officer not marked or does not transmit "on scene".
- 2. Officers delay their direct response to check the area around the location for suspects or victims known to have fled the scene.
- 3. Incidents are downgraded after entry but prior to dispatch.

| Type of Call                      | Call Count | Response Time |
|-----------------------------------|------------|---------------|
| Accident Pl                       | 3          | 0:02:30       |
| Burglary - In Progress            | 2          | 0:08:22       |
| Carjacking                        | 1          | 0:05:06       |
| Domestic - In Progress            | 11         | 0:05:31       |
| Fight - In Progress               | 4          | 0:03:43       |
| Fight w/Weapons - In Progress     | 1          | 0:02:59       |
| Mental Patient Violent            | 1          | 0:09:00       |
| Robbery                           | 1          | 0:00:48       |
| Robbery - Just Occurred           | 1          | 0:05:09       |
| Robbery w/Weapons - Just Occurred | 3          | 0:04:08       |
| Suicidal Person - In Progress     | 1          | 0:03:41       |
| Grand Total                       | 29         | 0:04:47       |

#### **Priority One Calls for Service**